Neuchâtel Permatec Design & Specification

003



Rubberised membrane systems have been successfully installed for well over 50 years.

Today, many prestigious buildings in the UK have incorporated systems and many have chosen Neuchâtel Permatec, utilising its numerous benefits which include excellent life expectancy, extreme high performance and competitive installation costs.

The Neuchâtel Permatec system provides a tough, flexible, self-sealing membrane which is suitable for use on most protected membrane roofs (e.g. inverted or paved roof areas) and structural waterproofing applications.

IKO is a worldwide enterprise, with more than 3000 employees, and manufacturing plants in Canada, the United States, United Kingdom, Belgium, Holland, France and Slovakia. The company's operations ship products to 96 countries around the globe.



The IKO Group

Despite tremendous growth, IKO has also remained firmly rooted in its family values of entrepreneurial spirit, craftsmanship and innovation. The company maintains the fierce independence of its founder, and his belief in the importance of controlling the raw materials used in the manufacturing process.

IKO also strives to back the best products in the industry with the best service. The IKO family includes not just the ownership, but the thousands of dedicated employees across its global operations who share the company's ideals of craftsmanship, attention to detail and world class service for our customers. The commitment of IKO's employees is the key pillar in the company's success in today's competitive marketplace.

The ultimate proof of the company's commitment to quality and innovation is its own success. From humble beginnings to a modern manufacturer with global reach, IKO has remained committed to the values that were the foundation of the business envisioned by our founder, Isidore Koschitzky. That combination of old-time values, combined with cutting edge technology and innovation, means IKO will continue to Set the Standard both now and in the future.

IKO in the UK

In the UK, the IKO name has become synonymous with delivering dependable waterproofing solutions backed by supreme levels of customer service. And little wonder. This hard earned reputation has been built on a foundation of quality and an ethos of customer service, which permeates through the organisation and remains as strong today as it did 100 years ago.

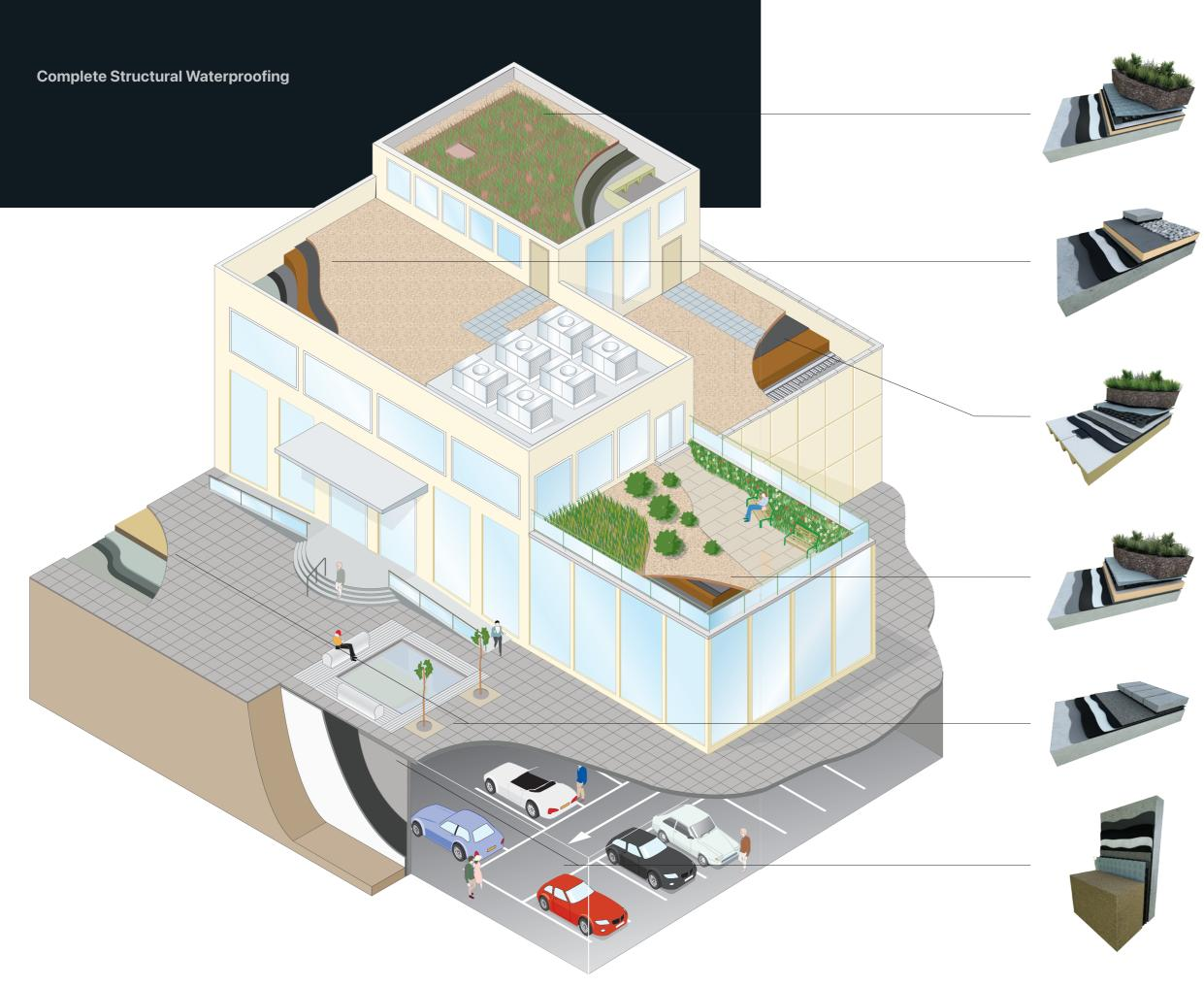
The rewards speak for themselves. IKO PLC is now well established as the UK market leader in the design, manufacture and installation of roofing and waterproofing systems. With this enviable position comes an unwavering commitment and responsibility to continue investing in new product solutions, new manufacturing facilities and the industry's largest team of people, all dedicated to achieving excellence at every level.



6

Contents

- 8 The Versatile Roofing Solution
- 9 Environmental Benefits
- 10-11 Why Specify an Inverted Roof?
- 12-13 Design Considerations (inverted roofs)
- 18-19 Simple Solutions to Difficult Problems
- 22 Inverted Ballasted Roof Specification
- 23 Podium Deck Specification
- 24 Intensive Green Roof Specification
- 25 Extensive Green Roof Specification
- 26 Biodiverse Brown Roof Specification
- 27 Structural Waterproofing Specification
- 28-33 Typical Details
- 34-35 System Components
- 36-37 Setting the Standard in Innovation, Quality and Service



Biodiverse Brown Roof

Lightweight green roof system, usually incorporating sedum mats or sedum plug plants and minimal growing medium (concrete, metal or composite decks). See page 26.

Inverted Ballasted Roof

Most popular rubberised membrane system build up, usually installed onto a concrete deck (alternative decks can be used). See page 22.

Extensive Green Roof

Suitable for use with lightweight structural decks. See page 25.

Intensive Green Roof

Heavyweight green roof system, usually incorporating bushes, trees, grass etc, and an appropriate depth of growing medium to support them. See page 24.

Podium Deck

Often used over undercover car parks to retail and residential buildings, usually uninsulated. See page 23.

Substructure Waterproofing

Vertical surface waterproofing to car parks etc. Also used underneath floor slabs. See page 27.

The Versatile Roofing Solution

Neuchâtel Permatec is a rubberised membrane which is manufactured from a specially formulated combination of refined bitumen, synthetic rubbers, fillers and other additives. It is melted in a purpose built machine and is applied to a prepared structural deck in two nominal 3mm coats, providing a monolithic waterproofing system. It is suitable for use as the waterproofing layer in most new build flat roofing applications, when covered by suitable protection or when used in an inverted roof or green roof specification.

Key Benefits

Lifetime performance

- Formulated to last for the lifetime of the building or structure on which it is installed
- Long-term waterproofing integrity

Fully bonded and monolithic

- Applied as a liquid directly to the deck
- Completely seamless so no possibility of lap failure

Flexibility of design

- Formulated to last for the lifetime of the building or structure on which it is installed
- Unaffected by standing water, dilute acids and fertilizers
- Effective detailing to difficult penetrations like 'l' beams, posts etc.
- Ideal for renovation •

Safe, speedy installation

- No two part system to mix
- No on-site curing requirements
- Solvent-free formulation

Ideal for demanding site conditions

- Excellent low temperature flexibility and adhesion
- Can be readily applied in low temperatures on a clean, dry, frost-free surface
- Work can proceed during winter months, minimising lost construction time
- · Permatec is not affected by rain, snow or frost immediately after its application
- Can be walked on immediately after installation of the system

Quality workmanship on every project

- Neuchâtel Permatec is installed by trained, registered operatives
- Dedicated Neuchâtel personnel monitoring site installations
- Long-term, meaningful guarantees for ultimate peace of mind

Environmental Benefits of Neuchâtel Permatec

We all have a fundamental responsibility to reduce to an absolute minimum the carbon footprint of any product and system that we use. Everyone in the construction industry should seek to source products and systems 'locally' on a best value basis.

Neuchâtel is determined to set new standards of excellence in the efficiency and performance of rubberised membrane systems in New Zealand - covering both manufacture and installation. We have achieved the environmental standards ISO 14001 and BES 6001 for our new mastic asphalt and Rubberised membrane factory in Derbyshire alongside ISO 9001 for quality management. The site at Grangemill Quarry only officially opened in September 2014 following investment to develop the factory and making it as environmentally friendly as possible.

In 2002, IKO was the first to offer safer, more convenient product packaging to the roofing contractors. This resulted in the North American manufacturers changing from 45 gallon steel oil drums to thick cardboard boxes and plastic wrappers.

In 2008, IKO was the first to offer zero wrapper waste and the first to develop lower application temperatures. In 2010, it continued to innovate the market by developing a rubberised membrane compound with built-in anti-root protection. IKO has also lobbied the UK manufacturers of rubberised membrane machines to develop more effective equipment, to enable the material to be melted faster and at lower temperatures, thus reducing energy consumption on site. IKO understands that it has a responsibility to continually develop its products and systems to minimise their impact on the environment.



First to manufacture in the UK

- · Provides the most efficient carbon footprint delivery miles
- IKO manufactures all system components
- Less logistics worries IKO delivers from factory to site in one operation
- Delivery miles kept to minimum
- No need to buy full containers
- No need for expensive storage and reloading
- No lengthy lead times

Zero wrapper waste

- Significantly less on-site waste and disposal costs, 98.5% less than cardboard boxes
- Increased site efficiency no opening and disposing of cardboard boxes
- Environmental status improved for clients and specifiers
- Helps contractors to achieve Site Waste Management Plans

Low melt technology

- Application temperature reduced
- Saves preparation time: material can be ready sooner
- Reduces energy consumption
- Melter machines can be more productive
- Material remains 'workable' longer

Cold roofs

Typical specification




Timber joists supporting plywood panels. In the past tongued and grooved timber boarding or chipboard were used. Neuchâtel waterproofing systems (built-up bitumen felt, Neuchâtel Asphalte, single ply membranes) are installed (using various means of attachment) to the top of the timber deck. Foil backed plasterboard to the soffit, with fibreglass insulation above and an air space above the insulation.

Key considerations

External problems for cold roofs include extremes of temperatures, ultra violet, weather (rain, wind, snow etc), fire and physical damage! Internal problems for cold roofs include vapour driving through the plasterboard, through the insulation into the air space under the timber deck. In winter, warm moist air vapour comes into contact with the underside of the cold deck and, if not adequately ventilated, condensation forms and drops back onto the top of the insulation, and eventually onto the top of the plasterboard causing damp stains to the underside.

Typical specification

Warm roofs



There are three preferred structural decks, concrete, timber (plywood) and the most popular being profiled galvanised metal deck on steel purlins. These deck systems are usually installed flat. Metal decking and plywood could be installed to falls at extra cost.

Warm roofs normally require a vapour control membrane (various types available) to be installed (by various means of attachment) to the top of the decking system.

Insulation material (e.g. rigid polyurethane, mineral wool etc.) is installed using various means of attachment to the top of the vapour control membrane.


Neuchâtel waterproofing systems (built-up bitumen felt, Neuchâtel Asphalte, single ply and cold applied liquids) are installed over the insulation layer.

Key considerations

External considerations for warm roofs are the same as those for cold roofs, due to the waterproofing system being totally exposed. Furthermore the compressive strength of most of these types of insulations is unsuitable for use where installations involve heavy loads and impact damage.

There are less internal concerns for warm roofs than cold roofs, but extra care must be taken to ensure that the vapour control membrane is sealed at all laps and abutments/penetrations, so that vapour cannot pass through any gaps into the insulation zone, thereby increasing the risk of condensation.

Inverted roofs



"One of the main advantages of this

the weatherproofing acting also as a

calculation can often be avoided. In

addition there are advantages in speed of weatherproofing, ease of drying out,

avoidance of entrapped moisture, in-

built protection of the weatherproofing and the ability to upgrade the insulation

without disturbing the weatherproofing.

This system is preferred to other forms."

Government's Property Service Agency - Technical

Guide to Flat Roofing, Section 2.11

form of construction is its simplicity. With vapour barrier, the need for complicated

Secondly, it is essential to ensure that the Neuchâtel waterproofing system is fully tested (usually electronically or flood test) for damage prior to the installation of the insulation and loading coat (ballast/pavers/green roof).

system

Typical specification

Most inverted roofs are installed on concrete decks. Alternative materials like plywood or calcium silicate boards can be installed onto timber joists, metal deck substrates, or metal/insulation composite panels can be used. Neuchâtel waterproofing systems (built-up bitumen felt, Neuchâtel Asphalte, single ply, cold applied and rubberised membrane) are installed (using various methods) to the deck. Rubberised membrane is fully bonded to the deck.

To comply with relevant codes of practice and BBA certification most of the Neuchâtel waterproofing systems require a minimum of 1 in 80 drainage falls to be introduced either within the structure or using a screed. An inverted roof using rubberised membrane does not require falls. Extruded polystyrene (XPS) insulation is loose-laid on to the top of the Neuchâtel waterproofing system (some waterproofing membranes need to be isolated from the XPS).

Water Control Layer (WCL)

A proprietary Water Control Layer (WCL) is installed loose-laid on top of the insulation. The loose laid insulation and separation layer needs to be weighed down to prevent wind uplift. Ballasting materials are used such as round washed stones or concrete pavers on supports, the minimum ballast weight required is 80kg/m2.

Key considerations

Although one of the main benefits of inverted roof design is that the waterproofing membrane is totally protected, there are two important design factors to be considered.

Firstly, the structural deck should be capable of supporting the weight loading of an inverted roof system, which would usually be 95kg/m2 minimum.

Failure to discover and repair any damage could lead to the time consuming and costly removal of the loading coat and insulation to access the waterproofing

Design Considerations (Inverted Roofs)

It is essential that designers of inverted flat roofs consider many aspects before issuing their specifications. Apart from practical and performance criteria, compliance with the latest regulations and codes of practice should be achieved.

1. Design Factors

(a) Falls
(b) Drainage
(c) Thermal Design
(d) Structural Movement
(e) Wind
(f) Fire

Waterproofing Options
Structural Decks
Maintenance and Repairs

Design Factors

Falls

BS 6229 Flat roofs with continuously supported coverings - Code of Practice: Refers to the minimum finished falls for specific flat roof waterproofing materials. Most of the Neuchâtel waterproofing systems require a minimum fall of 1 in 80.

However, certain systems are designed and third party certified for use on completely flat roofs within inverted roofs, podium decks, green roofs and bio-diverse roofs. Neuchâtels Codemark CM70012 and BBA Certificate No .03/4009 (Permatec Monolithic Rubberised membrane System), provides the following information: "The Neuchâtel Permatec Hot-Applied Monolithic Membrane System is satisfactory for use on flat, including completely flat, roofs with limited access in either (a) a waterproofing layer in inverted roof specifications (b) a waterproofing layer in a protected roof specification, e.g. covered by pavers or other suitable protection (c) a waterproofing layer in intensive and biodiversity roof garden or extensive green roofs." Section 3.3 provides the following information: "Flat roofs are defined for the purpose of this Certificate as those having a minimum finished fall of 1:80. Pitched roofs are defined as those having falls in excess of 1:6. Completely flat roofs are defined for the purpose of this certificate as those having a finished fall of less than 1:80."

N.B. If falls are required they can be provided in the structural deck at the initial design and construction stage, or by use of a compatible screed.

Drainage

If inverted roofs are to be designed with 'completely flat' structural decks it is essential to provide adequate drainage for the roof areas, considering any deflection which may take place.

Drainage specialist and the manufacturers of roof drainage systems should determine the amount, type and location of the rainwater outlets required to cope with the projects 'local' rainfall conditions, in accordance with the appropriate code of practice.

Rainwater outlets used in inverted roof design should be compatible with the waterproofing systems used. Rubberised membrane systems require a metal clamp ring type, and they could be gravity or symphonic in performance.

It is advisable to consider the inclusion of overflow outlets.

Podium and Green Roof Drainage

Inverted roof waterproofing systems are also used in podium and green roof designs, where the design of drainage or water retention (green roofs) is especially important. Drainage specialists, manufacturers of drainage systems, hard and soft landscaping specialists should be consulted to enable a suitable 'system' to be designed.

Thermal Design

Thermal design is concerned with the flow of both heat and vapour through the roof construction, and the effect of these on the performance of the roof and the various components of the roofing systems. The designer has two separate areas of consideration, the amount of thermal insulation required to control heat loss and the amount of insulation required to control condensation.

Inverted roof construction is different to the traditional warm roof (vapour control layer, insulation and waterproofing material), the principal thermal insulation is placed above the waterproofing covering. The system is also referred to as 'protected membrane' or 'upside down roof'.

Due to the insulation material being placed above the waterproofing covering, it needs to be unaffected by moisture. Extruded polystyrene (XPS), which is a closed cell construction, fits the criteria.(1)

Vapour Control (Condensation Risk)

The air in a building normally contains more water vapour than the external air and so has a higher vapour pressure. This creates a vapour drive from the areas of high pressure and low pressure and therefore the water vapour will try to escape by all available routes to the low pressure conditions outside the building.

In cold weather the temperature under the waterproofing will fall and in the warm roof build ups create a zone in the roof structure where the temperatures are below the dew point. Moisture will condense in this zone to form interstitial condensation. When interstitial condensation is occurring, the vapour pressure in the relatively cold condensation zone will be less than the vapour inside the building and the resulting pressure difference causes a vapour drive into the zone of condensation.

Inverted roof structures, especially using fully bonded monolithic waterproofing systems like Neuchâtel Permatec rubberised membrane are not affected in the same way as warm roof structures.

Moisture movement in the insulation layer of an inverted roof are virtually unaffected by internal conditions. Below the level of the waterproofing (fully bonded to the top of the structural deck) moisture vapour from inside the building will flow in and out of the roof components as a result of the humidity changes inside the building. But the temperature in the roof components will be maintained above the dew point, and interstitial condensation will not occur. Interstitial condensation analysis calculations can be obtained from Neuchâtel.

Structural Movement

All flat roofs comprise a number of elements which expand, contract or move in relation to each other and therefore subject the waterproofing element to stress.

Movement is primarily caused by thermal expansion and contraction of the roof structure or insulation, or in the case of hygroscopic materials the expansion and contraction as a result of wetting and drying.

Unlike warm roof structures where the waterproofing and insulation are exposed to extremes of temperatures the waterproofing system in an inverted roof is in a protected position underneath the insulation and ballast materials, and therefore suffer far less stress.

The main area of design consideration of structural movement in inverted roofs is detailing the joints or cracks in the structural deck, joints between varying construction materials (concrete to block-work upstands etc.) and the use of appropriate high performance expansion joint systems over movement joints.

Wind

Protection against wind forces should be one of the fundamental principles behind good roofing design. When wind hits a building, it is deflected to generate a positive pressure on the windward face, and it accelerates round the side of the building and over the roof, leading to a reduced or negative pressure over the roof and the lee of the building.

With an inverted roof specification the insulation is laid loose, and the security of the entire system depends on the loading coat which may be a minimum 50mm of gravel ballast, 50mm concrete paving and recently, green roof systems. The weight of the loading coat should prove adequate to resist wind damage, and also guard against floatation of the insulation if significant ponding occurs.

Wind loading calculations should be calculated in accordance with the recommendations of BS EN 1991-1-4: 2005

The various statutory regulations considering the performance of a flat roof in respect of external and internal fire conditions, are based on performance tests set out in the British Standard 476, 'Fire Test' on British Materials and Structures.

The ultimate external fire rating in accordance with BS 476: Part 3: 1975, is EXT. F.AA. The stone ballast or concrete paving loading coat used in inverted roof structures provide an EXT. F.AA rating.

(1) Further information about XPS insulation can be obtained from Neuchâtel Ltd.

Waterproofing Options

Fully bonded monolithic rubberised membrane systems are the preferred choice of many specifiers and contractors involved with new build inverted roof constructions in the UK & NZ. There are, however, a number of other suitable waterproofing options for this type of application. Neuchâtel Asphalte is also available from Neuchâtel Waterproofing Ltd.

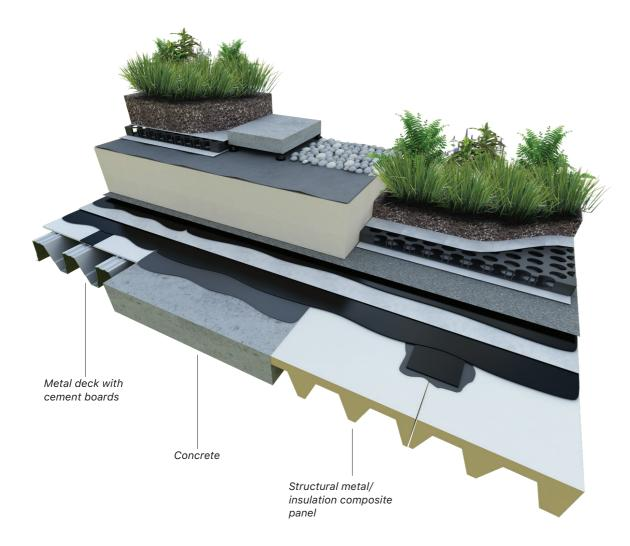
Structural Decks

The structural deck provides the primary support for the roofing system. It must resist dead loads, live loads and wind loads as specified in BS EN 1991-1: 2002, BS EN 1991 -1-3: 2003, BS EN 1991-1-4: 2005.

There are a number of structural decks which can be used in inverted roof construction. The most common is in-situ concrete, but there are many other options to consider:

- Pre-cast concrete deck
- Metal deck with cement particle board
- Metal deck with plywood board
- Plywood
- Structural metal/insulation composite panels

Given the varied choice of structural decks available for inverted roof design, it is essential that the surface of the deck is of a suitable finish to accept the waterproofing system, for example – concrete deck with 'easy or power float finish.' (Class U2 finish NZS 3114:1987) Please refer to Neuchâtel Waterproofing Ltd for further details.



Maintenance and Repairs

Neuchâtel can give guidance on the maintenance and inspection of flat roofs.

Flat roofs should be designed to avoid the need for maintenance as far as possible, but inevitably some items of maintenance will occur. As a matter of good housekeeping, the building owner should arrange for an inspection of all roof and details at least once a year. A simple inspection by maintenance personnel will suffice, but a number of manufacturers or specialist contractors can provide maintenance inspections on an annual contract. Many roofing system guarantees require annual inspections.

Owing to the design and nature of an inverted roof, there are very few items to inspect or maintain. It is essential that rainwater outlets are inspected and cleaned on a regular basis (at least twice per year) and kept free of debris, which could seriously affect the performance of the roof. Exposed waterproofing details at upstands and penetrations (pipes etc.) should be inspected for damage and repaired by the installing roofing contractor, so as not to invalidate any guarantee which may be in place. The remainder of the waterproofing and insulation is protected by the loading coat (stone ballast or concrete paving, green roofs etc.), which should be checked for damage or displacement.

Note: In the event that the waterproofing system is covered by a guarantee programme, it is essential that the building owner or their representatives do not perform any alterations or repairs to the original waterproofing without the approval of the guarantor. Failure to comply will invalidate the guarantee and could cause failure of the original waterproofing system if inappropriate repair materials are used.



Westfield - Newmarket, Auckland









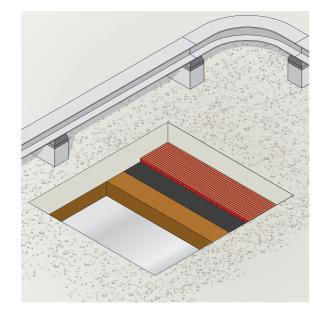
www.neuchatel.co.nz

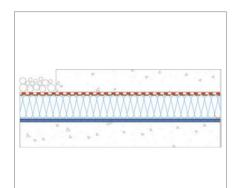
Simple Solutions to Difficult Problems

The majority of failures to any roof waterproofing system are due to physical damage to the waterproofing material, or the inability to successfully waterproof difficult detail areas and vulnerable locations.

Owing to the many unique advantages of rubberised membrane structural waterproofing systems, a number of simple detailing solutions are available to effectively waterproof difficult forms and other problem areas. Many of these installation techniques could not be considered with other flat roof waterproofing systems.







Floating plinth detail

One of the major problems of flat roof design is the correct placement of roof mounted plant and the issue of cold bridging of the concrete plinths supporting the plant. Rubberised membrane roofing systems provide the roof designer unlimited freedom to support the plant on concrete plinths which are cast on to the top of the XPS insulation and separation layer to provide an ideal substrate and no cold bridging.

Installation Technique

The Neuchâtel Permatec rubberised membrane system is fully bonded to the structural deck; the XPS insulation and separation layer is installed on to the top of the waterproofing and then a concrete plinth (approx 150mm deep) is cast onto the top of the 300 kpa XPS insulation which is capable of supporting a maximum load of 12 tonnes/m2 (alternative compressive strengths are available to support up to 20 tonnes/m2. The concrete plinths can be installed or removed without disturbing the waterproofing system.



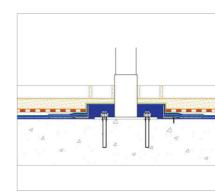
Wall onto Rubberised membrane detail

The provision of an effective and secret upstand waterproofing detail can be created behind a wall using rubberised membrane structural waterproofing.

Installation Technique

The Neuchâtel Permatec rubberised membrane system is installed to the horizontal and vertical substrates and terminated 150mm above the finished roof level. A 500mm wide sacrificial layer of Permaguard-M mineral surfaced protection sheet is then applied to the top of the installed Permatec system prior to the construction of the wall.





Posts/balustrades detail

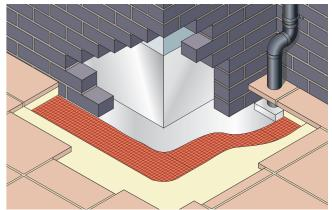
Many kinds of posts are included in flat roof designs. Balustrades, louvre supports, anchor points etc require the mechanical attachment of a base plate to the structural deck to secure the post system. These plates and posts can be simply waterproofed using the Rubberised membrane 'pitch pocket' detail.

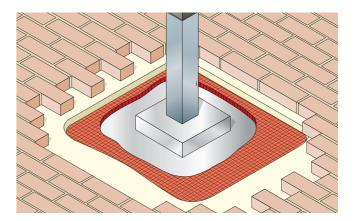
Installation Technique

Once bent galvanised metal angle frame (usually 50mm high and 75mm long) is bonded to the deck in hot Neuchâtel Permatec with a minimum 20mm clearance away from the base plate of the post/balustrade the 75mm horizontal leg of the metal angle is cover flashed with Permaflash-D150 bonded in Neuchâtel Permatec compound. The full Neuchâtel Permatec system is dressed to the metal angle. Neuchâtel Permatec compound is poured into the inside of the metal angle frame to provide a 50mm deep fill. Permaguard-F protection sheet is dressed over the completed detail.



Neuchâtel Permatec Design and Specification Guide







Neuchâtel Permatec used on Level 4, Rooftop Podium: 309 Westfield - Newmarket, Auckland for Scentre Group






Neuchâtel Permatec Design and Specification Guide

Inverted Ballasted Roof

Podium Deck



Detail drawings, Masterspec & advice available upon request.

Substrate preparation

The surface of the substrate (concrete, plywood, calcium silicate board, metal/insulation composite etc.) should be suitably prepared to accept the Neuchâtel Permatec fully bonded system. Joints, cracks or interfaces between different substrate materials should be detailed in accordance with Neuchâtel Permatec Standard Drawings and Masterspec 4414AP specification.

Membrane

Using a suitable spreader or squeegee, the first coat of hot Neuchâtel Permatec compound is applied to the prepared substrate at a nominal coat thickness of 3mm. The Permaflash-R polyester reinforcement is brushed into the Neuchâtel Permatec compound whilst it is still hot. All laps in the Permaflash-R should be at least 75mm wide and fully sealed with the Neuchâtel Permatec compound. The second coat is applied in the same manner ensuring complete coverage of Permaflash-R at the nominal coating thickness of 3mm. The second coat of Neuchâtel Permatec must be protected. Concrete deck primed with Permatec Primer
2 coats of Neuchâtel Permatec Ecowrap incorporating Permaflash-R reinforcement
Permaguard-F protection layer
Rigid board insulation
Water control layer
Minimum 50mm layer of 20-40mm rounded washed aggregate

Protection

Permaguard-F sand surfaced bitumen membrane is the standard protection layer. It is applied directly to the second coat of Neuchâtel Permatec whilst it is still hot and tacky. It is used on the main horizontal area which is to be subsequently covered with a range of system components such as insulation, separation layer and loading coat (stone ballast, concrete paving etc). It is also used on unexposed detail items. The Permaguard-F protection layer should be rolled into the hot Neuchâtel Permatec as quickly as possible. Laps in Permaguard-F to be minimum 75mm and sealed using hot Neuchâtel Permatec compound.

Permaguard-M slate surfaced bitumen membrane is used on exposed upstand details. It is applied to the second coat of Neuchâtel Permatec by controlled torch application. Laps in Permaguard-M to be minimum 75mm and fully sealed.

Detailing

Rainwater outlets and penetrations in the roof waterproofing system should be detailed in accordance with Neuchâtel Permatec Standard Drawings and Masterspec 4414AP specification.

System components

A standard Neuchâtel Permatec inverted roof system will include a range of system components including: XPS insulation (thickness in accordance to "R" values requirements), water control layer and loading coat (stone ballast or concrete paving).

Detail drawings, Masterspec & advice available upon request.

Substrate preparation

The surface of the substrate (usually concrete) should be suitably prepared to accept the Neuchâtel Permatec fully bonded system. Joints, cracks or interfaces between different substrate materials should be detailed in accordance with Neuchâtel Permatec Standard Drawings and Masterspec 4414AP specification.

Membrane

Using a suitable spreader or squeegee, the first coat of hot Neuchâtel Permatec compound is applied to the prepared substrate at a nominal coat thickness of 3mm. The Permaflash-R polyester reinforcement is brushed into the Neuchâtel Permatec compound whilst it is still hot. All laps in the Permaflash-R should be at least 75mm wide and fully sealed with the Neuchâtel Permatec compound. The second coat is applied in the same manner ensuring complete coverage of Permaflash-R at the nominal coating thickness of 3mm. The second coat of Neuchâtel Permatec must be protected.

- 1. Concrete deck primed with Neuchâtel Permatec Primer
- 2. 2 coats of Neuchâtel Permatec Ecowrap incorporating Permaflash-R reinforcement
- 3. Permaguard-F protection layer
- 4. Pavers/concrete slabs on paving supports

Permaguard-M slate surfaced bitumen membrane is used on exposed upstand details. It is applied to the second coat of Neuchâtel Permatec by controlled torch application. Laps in Permaguard-M to be minimum 75mm and fully sealed.

Permaguard-HDPB (Heavy Duty) or Permaguard-PB protection boards can be used to provide additional protection to the waterproofing system. They are installed butt-jointed to the second coat of Neuchâtel Permatec compound. Joints are taped over with 75mm reinforced adhesive tape.

Note: The use of a drainage layer in podium deck design is highly recommended, as it provides important lateral drainage whilst also preventing the sand and cement bedding from becoming saturated.

Detailing

Rainwater outlets and penetrations in the roof waterproofing system should be detailed in accordance with Neuchâtel Permatec Standard Drawings and Masterspec 4414AP specification.

System components

A standard Neuchâtel Permatec podium deck system will include a range of system components including: drainage layer to suit loading, sand and cement bedding or paver supports and pedestrian paving.

Intensive Green Roof

Extensive Green Roof



 Concrete deck primed with Permatec Primer
2 coats of Neuchâtel Permatec Anti-Root incorporating Permaflash-R reinforcement
Permaguard-F protection layer
Rigid board insulation
Water control layer
Drainage/moisture retention layer
Growing Medium

Protection

Permaguard-F sand surfaced bitumen membrane is the standard protection layer. It is applied directly to the second coat of Neuchâtel Permatec Anti-Root whilst it is still hot and tacky. It is used on the main horizontal area which is to be subsequently covered with a range of system components such as insulation, separation layer, drainage/moisture retention layer, growing medium, soft landscaping. It is also used on unexposed detail items. The Permaguard-F protection layer should be rolled into the hot Neuchâtel Permatec Anti-Root as quickly as possible. Laps in Permaguard-F to be minimum 75mm and sealed using hot Neuchâtel Permatec Anti-Root compound.


Permaguard-M slate surfaced bitumen membrane is used on exposed upstand details. It is applied to the second coat of Neuchâtel Permatec by controlled torch application. Laps in Permaguard-M to be minimum 75mm and fully sealed.

Detailing

Rainwater outlets and penetrations in the roof waterproofing system should be detailed in accordance with Neuchâtel Permatec Standard Drawings and Masterspec 4414AP specification.

System components

A standard Neuchâtel Permatec Anti-Root intensive roof system will include a range of system components including: insulation, water control layer, drainage/ moisture retention layer, growing medium to a depth in accordance with landscape architects requirements, plants, trees, grasses in accordance with landscape architect requirements.



Detail drawings, Masterspec & advice available upon request.

Substrate preparation

The surface of the substrate (concrete, plywood, calcium silicate board, metal/insulation composite etc.) should be suitably prepared to accept the Neuchâtel Permatec Anti-Root fully bonded system. Joints, cracks or interfaces between different substrate materials should be detailed in accordance with Neuchâtel Permatec Anti-Root Standard Drawings and Masterspec 4414AP specification.

Membrane

Using a suitable spreader or squeegee, the first coat of hot Permatec Anti-Root compound is applied to the prepared substrate at a nominal coat thickness of 3mm. The Permaflash-R polyester reinforcement is brushed into the Neuchâtel Permatec Anti-Root compound whilst it is still hot. All laps in the Permaflash-R should be at least 75mm wide and fully sealed with the Neuchâtel Permatec Anti- Root compound. The second coat is applied in the same manner ensuring complete coverage of Permaflash-R at the nominal coating thickness of 3mm. The second coat of Neuchâtel Permatec Anti- Root must be protected.

Detail drawings, Masterspec & advice available upon request.

Substrate preparation

The surface of the substrate (concrete, plywood, calcium silicate board, metal/insulation composite etc.) should be suitably prepared to accept the Permatec fully bonded system. Joints, cracks or interfaces between different substrate materials should be detailed in accordance with Neuchâtel Permatec Anti-Root Standard Drawings and Masterspec 4414AP specification.

Membrane

Using a suitable spreader or squeegee, the first coat of hot Neuchâtel Permatec Anti-Root compound is applied to the prepared substrate at a nominal coat thickness of 3mm. The Permaflash-R polyester reinforcement is brushed into the Neuchâtel Permatec Anti-Root compound whilst it is still hot. All laps in the Permaflash-R should be at least 75mm wide and fully sealed with the Neuchâtel Permatec Anti- Root compound. The second coat is applied in the same manner ensuring complete coverage of Permaflash-R at the nominal coating thickness of 3mm. The second coat of Neuchâtel Permatec Anti- Root must be protected.

- 1. Concrete deck primed with Permatec Primer
- 2.2 coats of Permatec Anti-Root incorporating Permaflash-R reinforcement
- 3. Permaguard-F protection layer
- 4. drainage/moisture retention layer
- 5. Growing Medium
- 6. sedum blanket

Protection

Permaguard-F sand surfaced bitumen membrane is the standard protection layer. It is applied directly to the second coat of Neuchâtel Permatec Anti-Root whilst it is still hot and tacky. It is used on the main horizontal area which is to be subsequently covered with a range of system components such as drainage/ moisture retention layer, growing medium, sedum blanket. It is also used on unexposed detail items. The Permaguard-F protection layer should be rolled into the hot Neuchâtel Permatec as quickly as possible. Laps in Permaguard-F to be minimum 75mm and sealed using hot Neuchâtel Permatec Anti-Root compound.

Permaguard-M slate surfaced bitumen membrane is used on exposed upstand details. It is applied to the second coat of Neuchâtel Permatec by controlled torch application. Laps in Permaguard-M to be minimum 75mm and fully sealed.


Detailing

Rainwater outlets and penetrations in the roof waterproofing system should be detailed in accordance with Neuchâtel Permatec Standard Drawings and Masterspec 4414AP specification.

System components

A standard Neuchâtel Permatec Anti Root extensive roof system will include a range of system components including: drainage/ moisture retention layer, growing medium, sedum blanket, sedum plug plants, wildflower blanket in accordance with designers' requirements.

Biodiverse Brown Roof



Concrete deck primed with Neuchâtel Permatec Primer
2 coats of Permatec Anti-Root incorporating Permaflash-R reinforcement
Permaguard-F protection layer
Rigid board insulation
Water control layer
Drainage/moisture retention layer
Broken rubble / brick
Biodiversity Growing Medium
Wildflower seed mix

Protection

Permaguard-F sand surfaced bitumen membrane is the standard protection layer. It is applied directly to the second coat of Neuchâtel Permatec Anti-Root whilst it is still hot and tacky. It is used on the main horizontal area which is to be subsequently covered with a range of system components such as insulation, separation layer, drainage/moisture retention layer, biodiversity substrate mix, wildflower seeds etc. It is also used on unexposed detail items. The Permaguard-F protection layer should be rolled into the hot

Neuchâtel Permatec Anti-Root as quickly as possible. Laps in Permaguard-F to be minimum 75mm and sealed using hot Neuchâtel Permatec Anti-Root compound. Permaguard-M slate surfaced bitumen membrane is used on exposed upstand details. It is applied to the second coat of Neuchâtel Permatec by controlled torch application. Laps in Permaguard-M to be minimum 75mm and fully sealed.


Detailing

Rainwater outlets and penetrations in the roof waterproofing system should be detailed in accordance with Neuchâtel Permatec Standard Drawings and Masterspec 4414AP specification.

System components

A standard Neuchâtel Permatec biodiversity green roof system will include a range of components including: insulation, separation layer, drainage/moisture retention layer, biodiversity substrate mix, wildflower seeds or other vegetation in accordance with designers requirements.

Substructure Waterproofing



Detail drawings, Masterspec & advice available upon request.

Substrate preparation

The surface of the substrate (usually concrete) should be suitably prepared to accept the Neuchâtel Permatec fully bonded system. Joints, cracks or interfaces between different substrate materials should be detailed in accordance with Neuchâtel Permatec Standard Drawings and Masterspec 4414AP specification.

Membrane

Using a suitable spreader or squeegee, the first coat of hot Neuchâtel Permatec Anti-root compound is applied to the prepared substrate at a nominal coat thickness of 3mm. The Permaflash-R polyester reinforcement is brushed into the Neuchâtel Permatec Anti-root compound whilst it is still hot. All laps in the Permaflash-R should be at least 75mm wide and fully sealed with the Neuchâtel Permatec compound. The second coat is applied in the same manner ensuring complete coverage of Permaflash-R at the nominal coating thickness of 3mm. The second coat of Neuchâtel Permatec Anti-Root must be protected.

Protection

Permaguard-F sand surfaced bitumen membrane is the standard

Detail drawings, Masterspec & advice available upon request.

Substrate preparation

The surface of the substrate (concrete, plywood, calcium silicate board, metal/insulation composite etc.) should be suitably prepared to accept the Neuchâtel Permatec fully bonded system. Joints, cracks or interfaces between different substrate materials should be detailed in accordance with Neuchâtel Permatec Anti-Root Standard Drawings and Masterspec 4414AP specification.

Membrane

Using a suitable spreader or squeegee, the first coat of hot Neuchâtel Permatec Anti-Root compound is applied to the prepared substrate at a nominal coat thickness of 3mm. The Permaflash-R polyester reinforcement is brushed into the Neuchâtel Permatec Anti-Root compound whilst it is still hot. All laps in the Permaflash-R should be at least 75mm wide and fully sealed with the Neuchâtel Permatec Anti- Root compound. The second coat is applied in the same manner ensuring complete coverage of Permaflash-R at the nominal coating thickness of 3mm. The second coat of Neuchâtel Permatec Anti-Root must be protected. 1. Concrete deck primed with Permatec Primer

2. 2 coats of Neuchâtel Permatec Anti-Root incorporating Permaflash-R reinforcement

- 3. Permaguard-F protection layer
- 4. Drainage mat
- 5. Backfill

protection layer. It is applied directly to the second coat of Neuchâtel Permatec whilst it is still hot and tacky. It is used on the vertical or horizontal area which is to be subsequently covered with a range of system components such as protection/ drainage layers. The Permaguard-F protection layer should be rolled into the hot Neuchâtel Permatec as quickly as possible. Laps in Permaguard-F to be minimum 75mm and sealed using hot Permatec compound.

Extraordinary loadings may require an additional protection layer of Permaguard-M slate surfaced bitumen membrane, applied by controlled torch application. Contact Neuchâtel Waterproofing Ltd for details.

Permaguard-HDPB (Heavy Duty) or Permaguard-PB protection boards can be used to provide additional protection to the waterproofing system. They are installed butt-jointed to the second coat of Neuchâtel Permatec compound. Joints are taped over with 75mm reinforced adhesive tape.

Detailing

In the event that a rainwater outlet detail in the waterproofing system is required. Use Neuchâtel Permatec Standard Drawing details or contact Neuchâtel Technical Services for advice.

System components

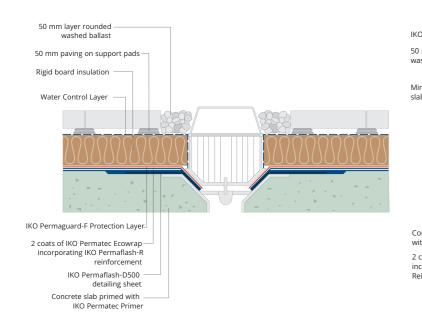
A standard Neuchâtel Permatec system will include a range of system components including: protection/drainage layer prior to the installation of the backfill material or loading coat material (concrete etc).

www.neuchatel.co.nz

Typical details

Drainage

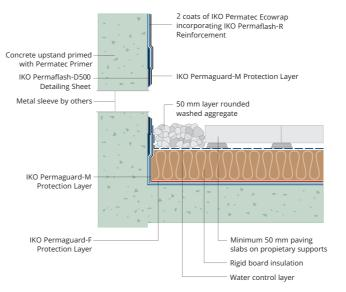
Rainwater outlet inverted



IKO Permaguard-M Protection Layer-50 mm layer rounded washed aggregate Water Control Layer Minimum 50 mm paving slabs on propietary supports Concrete slab/upstand primed – with IKO Permatec Primer Outlet unit 2 coats of IKO Permatec Ecowrap -IKO Permaflash-D500 incorporating IKO PermaflashR Reinforcement **Detailing Sheet** Rigid board insulation IKO Permaguard F Protection Layer

Rainwater outlet parapet/balcony

Rainwater overflow chute



Joints

Typical expansion joint detail

IKO Permaguard F

- -

Joint 12 to 50 mm wide -

with joint filler (by others)

2 coats of IKO Permatec Ecowrap-incorporating IKO PermaflashR Reinforcement 300 mm wide proprietarymovement joint bonded to concrete with epoxy



Concrete slab primed —— with IKO Permatec Primer

Crack and joint detail

IKO Permaguard-F-Protection Layer

2 coats of IKO Permatec Ecowrap incorporating IKO Permaflash-R Reinforcement

150 mm wide IKO Permaflash-D150 bonded in IKO Permatec₁



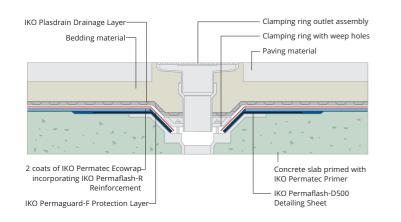
Structural/shrinkag cracks up to 3 mm

Structural/shrinkage cracks 3 to 6 mm

Joints 6 to 12 mm wide with joint filler (by others)

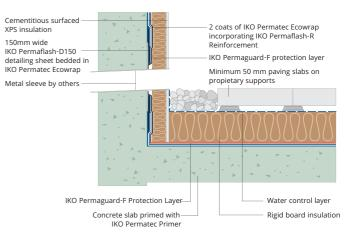
Concrete slab primedwith IKO Permatec Primer

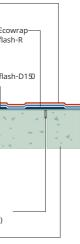




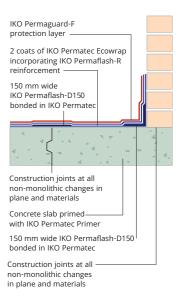


Insulated rainwater overflow chute



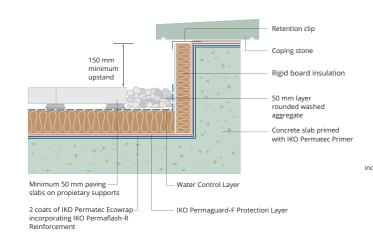


Crack and joint detail

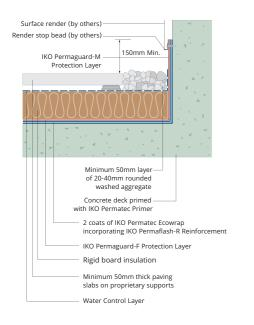


Upstands and Edge Details

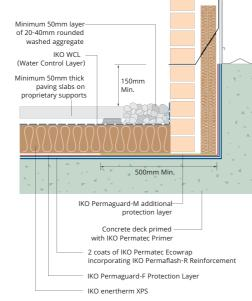
Typical parapet with capping detail



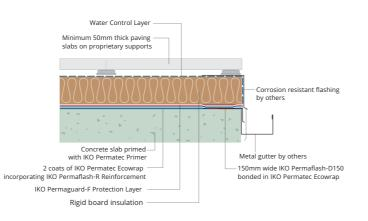
Typical rendered upstand section



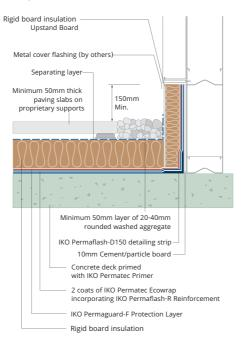
Typical upstand behind brickwork



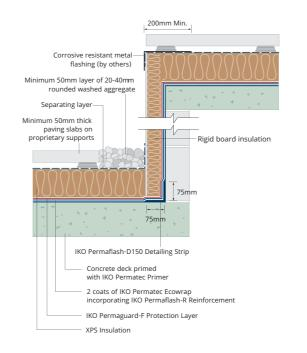
Typical drip to external gutter



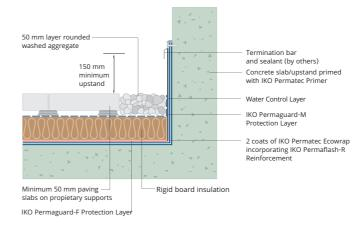
Typical upstand to Metsec



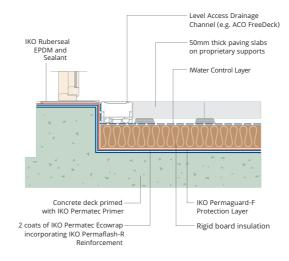
Typical insulated change in level

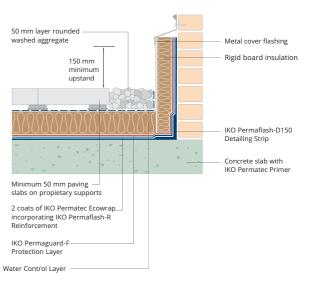


Typical uninsulated upstand with termination detail



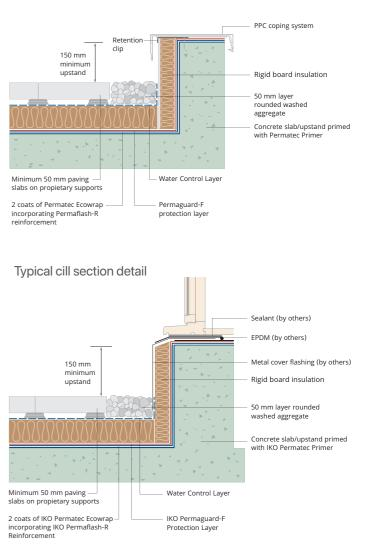
Typical level access threshold





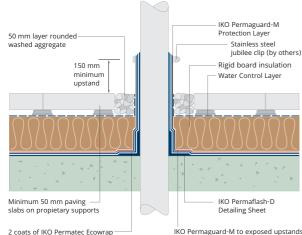
Typical insulated upstand section

Typical parapet with coping detail



Penetrations and Plinths

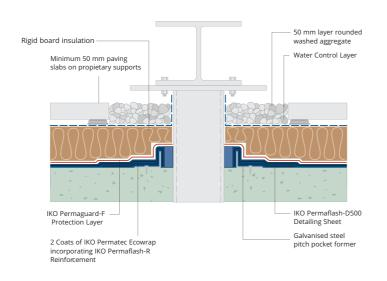
Typical cold metal penetration detail



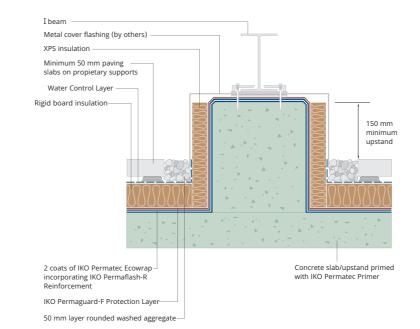
incorporating IKO Permaflash-R Reinforcement

KO Permaguard-M to exposed upstands IKO Permaguard-F to remaining IKO Permatec

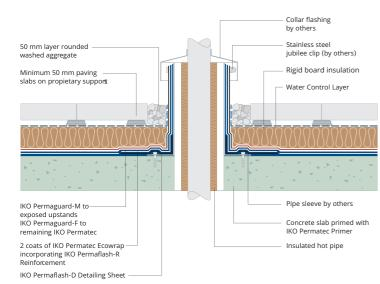
Typical pitch pocket detail



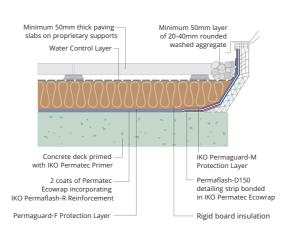
Typical plinth detail



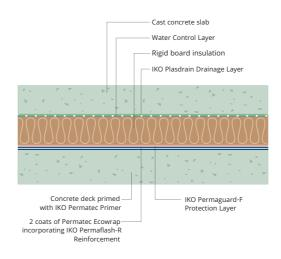
Typical hot pipe detail



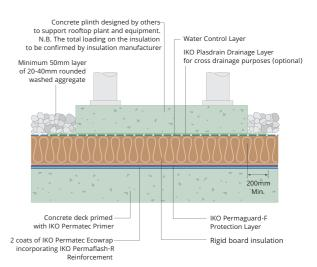
Upstand to rooflight



Typical floating concrete base



Typical floating plinth



With a Full Range of Accessories to Cover Every Eventuality

4 Simple Components for the Standard Waterproofing System

For detailing



Permaflash Detailing Strip

A flexible bitumen and EPDM polymer detailing strip, which is bedded into a coat of Neuchâtel Permatec followed by the full Neuchâtel Permatec system. D500 is installed to rainwater outlets while D150 is installed to reinforce upstands, change of angle details and minor movement joints. Permaflash D150 - Roll size: 150mm x 20m Permaflash D500 - Roll size: 500mm x 20m





Neuchâtel Permatec Anti-Root A special anti-root formulation of the Permatec compound, for use in green roof specifications. It is applied to the prepared substrate using squeegees to a total nominal thickness of 6mm. Permatec Anti-Root is covered by BBA Certificate 03/4009 (Product Sheet 3). Size: 12kg keg in polypropylene wrapper marked 'Permatec Anti-Root'.



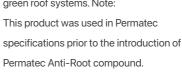
Permatorch Anti-Root A slate surfaced high performance protection sheet consisting of 180g/ m2 polymeric base, coated with polymer modified bitumen, containing a specially formulated root resistant treatment, for use in green roof systems. Note: This product was used in Permatec

For drainage and additional onsite protection



Permaguard PB

A3.2mm thick protection board fabricated with a bituminous core of non woven glass fibre reinforcement. It exhibits high strength, excellent puncture resistance and non-compressible nature. Permaguard PB is installed into the final coat Neuchâtel Permatec compound whilst it is still hot. All joints are taped. Size: 1.22m x 1.22m



Roll size: 1m x 7.5m



A high density polymeric protection board which is extremely tough with high impact resistance used in heavy duty situations. Permaguard HDPB is installed into the final coat of a Neuchâtel Permatec compound whilst it is still hot. All joints are taped. Size:

1m x 2m

Prime

Neuchâtel Permatec High Penetration Primer A specially formulated bitumen primer for use on concrete and other surfaces prior to the installation of the Neuchâtel Permatec system.

Size: 25 litre drum Coverage: 6-8m2 per litre





Neuchâtel Permaflash-R

A 55g/m2 polyester reinforcement sheet. Permaflash-R is installed between the 2 x 3mm coats of Neuchâtel Permatec compound, to provide high tensile strength.

Roll size: 1m x 200m

Waterproof

2

Neuchâtel Permatec Ecowrap Compound

A specially formulated combination of refined bitumen, synthetic rubbers, fillers and other additions. It is rubberised to the prepared substrate using squeegees to a total nominal thickness of 6mm. Neuchâtel Permatec is covered by BBA Certificate No. 03/4009.

Size: 12kg in polypropylene wrapper





Neuchâtel Permaguard-F

A sand surfaced 180g/m2 polyester based bitumen membrane. Permaguard-F is installed as a protection layer into the final coat of the Neuchâtel Permatec compound whilst it is still hot.

Roll size: 1m x 20m



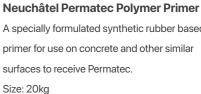
Permaguard-M

A slate surfaced 180g/m2 polyester based SBS modified bitumen membrane. It is used on exposed detail areas and is installed into the final coat of Neuchâtel Permatec whilst it is still hot. Roll size: 1m x 8m






A specially formulated synthetic rubber based primer for use on concrete and other similar surfaces to receive Permatec.







Plasdrain Drainage Layers

The Neuchâtel Plasdrain system is a plastic drainage composite with a geotextile filter sheet adhered to the upper surface. Plasdrain 6: 6mm x 1100mm x 50m Plasdrain 12: 12mm x 1100mm x 50m Plasdrain 25: 25mm x 915mm x 50m

Setting the Standard in Innovation, Quality and Service



The Complete Waterproofing Service

As the global leader in the manufacture and supply of roofing and waterproofing solutions, Neuchâtel is a company that is in tune with the needs of its customers. A Neuchâtel flat roofing solution gives you reassurance of working with an acknowledged leader in the design and implementation of proven roofing and waterproofing systems.

Neuchâtel is a global specialist with a reputation for innovation and quality stretching back over 100 years. That gives us a level of knowledge and support unrivalled by any other roofing system provider; a difference you'll appreciate in the service, expertise and performance we bring to your project.

Our unparalleled choice of flat roof waterproofing systems is a result of significant investment in R&D on a global scale, and is one of the reasons that Neuchâtel is the preferred partner for so many specifiers, contractors, building managers and local authorities across the UK and beyond.

By combining a global strength with local expertise, Neuchâtels overall aim is to continue to set the standards in roofing and waterproofing through investment, innovation and a commitment to quality and service.

Specification Support

Neuchâtel provides a comprehensive technical support service for architects, specifiers and contractors. Regionally based technical advisors can assess technical drawings, advise on specific requirements and offer individual solutions for any given project Neuchâtel technical support service is maintained with proper resource, in both equipment and experienced personnel, and our bespoke specification design service is founded on the desire and commitment to be the industry leader, delivering best value 'right first time' flat roofing.

- Bespoke specification design service issuing Masterspec 4414AP
- CAD Standard Drawings
- Assistance with new build design
- Building Regulations
- Technical advice
- Guarantee packages for up to 20 years
- NZIA Approved CPD Presentations
- Building Information Modelling (BIM) available

masterspec



Driving and Supporting Installation Excellence

Neuchâtel roofing systems are only ever installed by our fully qualified installers. With selection and training criteria that are among the most demanding in the industry and nationwide network coverage, you can be confident that wherever you call on their services, your installation will be managed to the highest possible standards.

Quality Assurance and Ongoing Maintenance

All Neuchâtel projects are regularly monitored during installation by our dedicated Technical Services Department, to maintain full specification compliance, and ensure that any site queries are handled quickly and effectively.

- Dedicated Neuchâtel personnel monitoring site installations
- QA procedure ensuring specification compliance on all projects
- Pre-contract system briefing for all key site management personnel
- Prompt and professional response to technical issues on site
- Comprehensive warranties

A Neuchâtel flat roof solution is an investment that will deliver many years of faultless service.

A long-term commitment from you deserves an equally long-term commitment from us, and that's why all of our waterproofing systems are fully backed-up by long-term, meaningful guarantees offering ultimate peace of mind. Neuchâtel Permatec Design and Specification Guide

"At Neuchâtel, just like the dedicated roofing solutions we provide, we're here for you now and into the future."





120 Foundry Road Silverdale Auckland 0992

09 441 4595 info@neuchatel.co.nz

www.neuchatel.co.nz

Revision 003

Whilst every care is taken to see that the information given in this literature is correct and up to date it is not intended to form part of any contract or give rise to any collateral liability, which is hereby specifically excluded. Intending purchasers of our materials should therefore verify with the company whether any changes in our specification or application details or otherwise have taken place since this literature was issued.

